

Office of Planning and Research

# Completers Report 2019 - 2020



Contains 5 years of comparative data

# List of Tables and Figures

	page no.
Table 1. Graduate Totals from 2015-2016 to 2019-2020 Academic Years and by Gender, by Ethnicity, and by Award Type (Excluding TCA)	1
Figure 1. Visual Representation of Total Awards and Total Graduates for 2015-2016 to 2019-2020 Academic Years	1
Figure 2. Visual Representation of Graduates in 2019-2020 Academic Year by Gender	1
Figure 3. Visual Representation of Graduates in 2019-2020 Academic Year by Ethnicity	1
Figure 4. Visual Representation of Graduates in 2019-2020 Academic Year by Degree Type	1
Table 2. List of Programs with CIP Code and Award Counts from 2015-2016 to 2019-2020 Academic Years	2

Table 1. Graduate Totals from 2015-2016 to 2019-2020 Academic Years & by Gender, by Ethnicity, and by Award Type

	2015-2016	2016-2017	2017-2018	2018-2019	2019-2020
Total Graduates (unduplicated, excl. TCA)	2,513	2,287	2,155	2,810	2,438
Total Degrees Awarded (incl. multiple awards, excl. TCA)	2,691	2,479	2,290	3,035	2,779

Total Graduates by Gender (unduplicated, excl. TCA)						
Male	806	734	676	820	759	
Female	1,707	1,553	1,479	1,990	1,679	

Total Graduates by Ethnicity (unduplicated, excl. TCA)					
Asian	81	84	76	106	110
Native Hawaiian or Other Pacific Islander	4	1	5	13	20
American Indian or Alaska Native	8	11	17	17	15
Black or African American	893	885	782	966	932
Hispanic/Latino	220	198	196	279	249
White	1,086	934	776	1,129	927
Nonresident alien	40	35	26	42	46
Two or more races	69	54	58	83	104
Race and ethnicity unknown	112	85	219	175	35

Total Awards (includes multiple awards)						
Associate Degree	1,385	1,275	1,173	1,142	1,182	
Technical Diploma	100	100	125	119	105	
Certificate - CTS, CAS, CGS	1,183	1,081	976	1,616	1,191	
Certificate - CTC	0	0	0	135	282	
Certificate - Post-Associate	23	23	16	23	19	
Technical Competency Area (TCA)					4	

Figure 1. Total Awards and Total Graduates for 2015-2016 to 2019-2020 Academic Years



Figure 3. Graduates in 2019-2020 Academic Year by Ethnicity

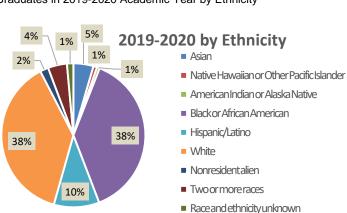
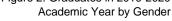


Figure 2. Graduates in 2019-2020



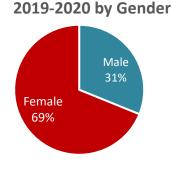


Figure 4. Graduates in 2019-2020 Academic Year by Degree Type

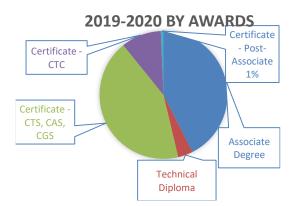


Table 2. List of Programs with CIP Code and Award Counts from 2015-2016 to 2019-2020 Academic Years

CIP Code	Program	Degree	2015- 2016	2016- 2017	2017- 2018	2018- 2019	2019- 2020
470104	A+ Certification	CTC					7
520302	Accounting Degree	AS	0	1	0	0	0
520302	Accounting	AAS	60	62	64	44	50
520302	Accounting Technology: Account Clerk	CTS	80	70	62	69	60
520401	Administrative Office Technology	AAS	1	1	1	0	0
470201	A/C Certified HVAC Technician	CTS	32	32	15	28	40
470201	A/C Master HVAC/R Technician	TD	9	16	18	23	9
161603	American Sign Language Interpreting	AA	2	10	6	20	15
110901	Application Programming	CTC				13	38
150101	Arch/Design Construction Technology	AAS	8	7	8	8	9
151301	AutoCAD	CTC				1	13
120402	Barber-Styling	TD	3	6	15	10	19
520101	Business Administration	AS	81	89	76	86	94
520201	Business and Management	AAS/AS	98	86	92	85	70
190709	Care and Development of Young Children	AAS	39	38	38	35	38
460201	Carpentry	CTS	8	3	6	11	8
510902	Certified Nurse Assistant	CTC				5	16
150201	Civil & Construction Applied Engineering Technology	AAS	11	10	9	10	3
150201	Civil Construction Technology	AAS	0	0	0	0	0
470199	Computer/Electronics Service Technology	CTS	3	4	3	1	5
151301	Computer Aided Design and Drafting	AAS	22	18	9	6	11
151301	Computer Aided Design and Drafting	CTS	14	26	20	22	12
110301	Computer Information Technology	AAS	35	46	46	34	52
110901	Computer Network Technology	AAS	13	13	11	11	14
110901	Computer Network Technician	CTS				15	17
522001	Construction Management Technology	AAS	0	0	0	0	0
120401	Cosmetology	TD	14	28	18	25	22
430107	Criminal Justice	AA	76	54	67	44	54
120503	Culinary Arts- Entry Level Line Cook	CTS	0	0	11	9	7
120503	Culinary Arts	AAS	14	17	9	12	7
120503	Culinary Management	CTS	3	2	1	2	6
510910	Diagnostic Medical Sonography	PAC	12	11	10	11	8
511011	Dialysis Technician	CTC				4	0
513103	Dietetic Technician	AAS/AS	11	8	6	0	0
500605	Digital Photography	CTC					5
150303	Electrical-Electronics Engineering Tech	AS	10	13	9	11	8

Program not available Program Cancelled

Values that are displayed in GREEN indicate awards total greater than last academic year's awards total for active programs.

CIP Code	Program	Degree	2015- 2016	2016- 2017	2017- 2018	2018- 2019	2019- 2020
460302	Electrician: Commercial	CTS	19	21	21	10	22
460302	Electrician: Residential	CTS	53	71	56	44	58
460302	Electrician: Small Industrial	CTS	3	13	6	4	4
510902	Electrocardiograph Technician	CTC				9	2
150401	Electronics Service Technology	AAS	7	9	7	4	10
510904	Emergency Medical Technician- Basic	CTC				9	26
510904	Emergency Medical Technician-Paramedic	CTS	9	8	10	7	6
520701	Entrepreneurship	CTS	4	10	9	25	14
500702	Fine Arts	AA	1	0	0	0	0
430201	Fire Science Technician	CTS	37	3	6	9	10
430203	Fire Science Technology	AAS	12	5	6	16	13
120301	Funeral Service Education	AAS	11	9	9	12	3
120302	Funeral Services	CTS		2	0	7	8
240102	General Studies Degree	AGS	338	322	317	281	288
240102	General Studies	CGS	702	615	565	1162	721
510707	Health Information Technology	AAS	8	6	7	11	13
010601	Horticulture	CTS	6	6	11	0	0
520901	Hospitality Management	AAS	22	18	6	5	14
521001	Human Resources Assistant	CTS				19	22
111003	Information Security/Assurance	CTC				2	16
	Interior Design	AA	8	4	10	2	0
500408	Kitchen & Bath Design	CTS	3	3	7	3	0
220301	Legal Secretary	CTS	7	7	6	2	0
520203	Logistics Technology	CTS	6	4	2	12	15
240199	Louisiana Transfer Degree - AS	ASLT	31	26	22	8	13
240199	Louisiana Transfer Degree - AA	AALT	24	33	10	10	20
480501	Machine Tool Technology-CNC Operator	CTS	1	0	0	0	0
480501	Machine Tool Technology-Lathe Operator	CTS	0	0	0	0	0
480501	Machine Tool Technology-Mill Operator	CTS	0	0	0	0	0
513501	Massage Therapy	CTS	6	11	12	10	8
510707	Medical Coding	CAS	11	10	17	11	17
511004	Medical Laboratory Technician	AAS	8	10	6	11	9
510707	Medical Registration Specialist	CTS	32	14	18	16	13
470604	Motor Vehicle Maintenance/Light Repair	CTC				20	24
470604	Motor Vehicle Technology	CTS	38	26	32	17	27
470604	Motor Vehicle Technology	AAS	18	16	13	10	13

Program not available

Program Cancelled

Values that are displayed in GREEN indicate awards total greater than last academic year's awards total for active programs.

7/22/2020

Office of Planning and Research

CIP Code	Program	Degree	2015- 2016	2016- 2017	2017- 2018	2018- 2019	2019- 2020
	Music	AA	1	0	0	0	0
	Net+ Certification	CTC	'	0	0	7	12
	Nuclear Medicine Technology	PAC	6	8	7	6	6
	Nursing - Practical Nursing	TD	74	50	74	61	55
513801	Nursing - Registered Nursing	ASN/AS	278	219	172	214	202
510803	Occupational Therapy Assistant	AAS	20	19	20	19	22
511803	Ophthalmic Medical Assistant	CTS	13	12	10	12	7
120501	Pastry Arts	CTS	6	3	9	7	3
099999	Performance and Media Arts	AA	5	1	2	0	0
510805	Pharmacy Technician	CTS	16	23	15	12	12
	Phlebotomy Technician	CTC			. •	12	3
510806	Physical Therapy Assistant	AAS	27	26	25	23	24
510917	Polysomnographic Technology	AAS			4	11	11
519999	Polysomnographic Technology	AAS	5	6	0	0	0
480501	Precision Machining	CTS	16	10	2	10	5
520302	Quickbooks	СТС		. •	_	25	70
	Radiation Therapy	PAC	5	4	0	6	5
	Radiologic Technology	AAS	30	24	24	28	34
521501	Real Estate Professional	CTS				10	14
521501	Real Estate Sales Agent	CTC				24	36
510908	Respiratory Care Technology Degree	AAS	22	10	14	15	16
520212	Retail Management	СТС					1
151301	REVIT	СТС					5
410000	Science Laboratory Technology	AAS			4	6	9
510909	Surgical Technology	CTS	29	27	17	22	21
130101	Teaching Grades 1-5	AS/AST	3	5	11	12	8
018301	Veterinary Technology	AAS					9
510808	Veterinary Technology	AAS	10	22	15	19	0
500409	Visual Communications-Graphic Design	AAS	15	12	18	19	26
150506	Water Quality/Wastewater Technician	TCA				*	4
110801	Web Programming	СТС				1	2
110801	Web Site Design	CTS	2	1	0	4	0
480508	Welding: Shielded Metal Arc Welding	CTS	14	15	13	12	11
	Welding: Gas Tungsten Arc Welding	CTS	5	14	8	4	6
	Welding: Flux Cored & GMAW	СТС				3	12
480508	Welding: Flux Cored & GMAW	CTS	5	15	5	8	6
	Total Degrees Awarded		2,691	2,479	2,290	3,035	2,783

Program not available

Program Cancelled

Values that are displayed in GREEN indicate awards total greater than last academic year's awards total for active programs.

7/22/2020



### This publication is only available online.

## **Suggested Citation**

Completers Report 2019-2020, July 2020. (Office of Planning and Research) Delgado Community College, New Orleans, LA

#### **Content Contact**

Brian Auriti, M.L.I.S. Research Manager, Institutional Research baurit@dcc.edu

The Office of Planning and Research's staff provide the administration, faculty, and staff with data resources for use in decision making, assessment, and institutional effectiveness initiatives.

#### **Additional resources**

Statistical Reports in Docushare:

http://docushare3.dcc.edu/docushare/dsweb/View/Collection-79

Office Webpage:

http://www.dcc.edu/administration/offices/research/institutional-research/default.aspx